Housing Data Report May 2020

The Voice of Real Estate in the Inland EmpireSM



A report brought to you by the Inland Valleys Association of REALTORS® (IVAR) www.ivaor.com

RIVERSIDE OFFICE

3690 Elizabeth Street Riverside, California 92506 Office: 951-684-1221

RANCHO CUCAMONGA OFFICE

10574 Acacia Street, Suite #D-7 Rancho Cucamonga, California 91730 Office: 909-527-2133



May 2020 - Monthly Report

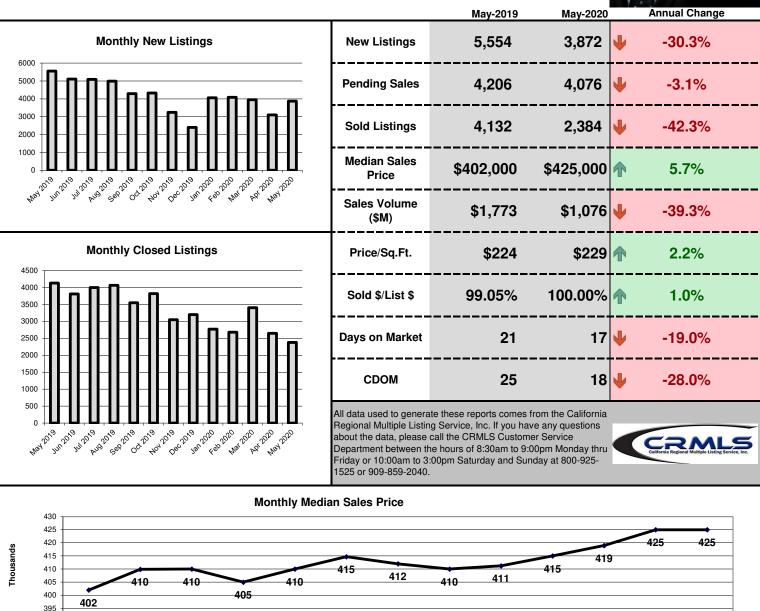
Inland Valleys Regional Summary

Mark Dowling, Chief Executive Officer

390

JUI 2019

- Although New Listings were down 30.3% when comparing May 2020 versus May 2019, there was nearly 1,000 more New Listings in May 2020, than April 2020. As Buyers and Sellers begin to transition to the re-opening of the economy, the expectation is that New Listings will start to increase at a faster rate.
- Sold Listings are down 11.6% year-to-date, Median Sales Price continues to increase, 5.8%. Due to the decrease in New Listings, inventory (supply constraints) continue to favor Sellers seeking full value for their homes.
- With tight inventory, Days on Market continues to decrease. And in spite of COVID-19 and the subsequent lockdown, the need and desire of consumers to own their own home has not abated.



404201°

Riverside Office: 3690 Elizabeth Street Riverside, CA 92506

Rancho Cucamonga Office: 10574 Acacia St, Suite #D-7 Rancho Cucamonga, CA 91730

www.ivaor.com



2020

May 2020

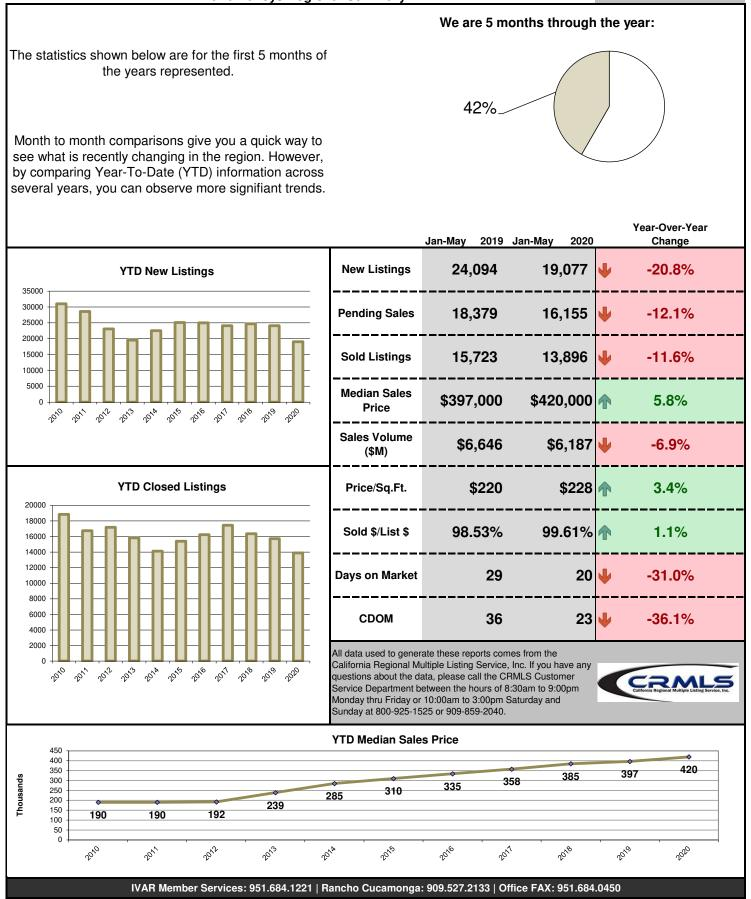


Jan through May 2020 - YTD Comparisons

Inland Valleys Regional Summary

Rancho Cucamonga Office: 10574 Acacia St, Suite #D-7 Rancho Cucamonga, CA 91730

www.ivaor.com



Rancho Cucamonga Office: 10574 Acacia St, Suite #D-7 Rancho Cucamonga, CA 91730



May 2020 City Overview As a service and convenience to our members, IVAR is pleased to offer several "Quick Look" reports. This is one more way for IVAR members to stay informed with minimal effort. www.ivaor.com

	YOY Sales Transactions	YOY Median Sales Price %	Median Sales Price \$	Active Listings	Price per Sq.Ft.	Total Days on Market
Banning	- 16%	m 6%	\$ 275,000	64	\$ 194	23
Beaumont	-30%	↑ 5%	\$ 362,450		\$ 173	18
Calimesa	J -15%	1 21%	\$ 404,000	1	\$ 174	28
Canyon Lake	-34%	11%	\$ 515,000		\$ 234	60
Chino	-43%	* 8%	\$ 519,500		\$ 270	25
Chino Hills	-58%	11%	\$ 705,500		\$ 330	24
Claremont	-34%	- 6%	\$ 665,000		\$ 342	25
Colton	-56%	11%	\$ 330,000	52	\$ 241	15
Corona	- 41%	* 8%	\$ 527,500	245	\$ 264	17
Diamond Bar	-69%	↑ 5%	\$ 647,444		\$ 381	22
Eastvale	J-52%	₼ 7%	\$ 605,000		\$ 203	15
Fontana	-46%	♠ 3%	\$ 445,000	1	\$ 243	15
Grand Terrace	→ 0%	17%	\$ 433,900		\$ 225	20
Hemet	J -56%	9 %	\$ 284,450	1	\$ 168	24
Highland	-54%	↑ 3%	\$ 360,000		\$ 221	12
Jurupa Valley	-33%	7%	\$ 459,000		\$ 241	22
La Verne			\$ 630,000	17	\$ 396	25
Lake Elsinore	↓ -17%	♠ 8%	\$ 397,370	159	\$ 188	21
Menifee	-32%	7%	\$ 400,000	1	\$ 191	25
Montclair	-55%	10%	\$ 484,000	1	\$ 319	13
Moreno Valley	-34%	↑ 10%	\$ 360,000	1	\$ 210	16
Murrieta	↓ -45%	↑ 3%	\$ 444,950		\$ 200	18
Norco	 ↓ -31% 	4%	\$ 555,000	1	\$ 225	41
Ontario	-38%	2%	\$ 445,000		\$ 277	17
Perris	 ↓ -47% 	♠ 8%	\$ 365,000	117	\$ 180	24
Pomona	↓ -52%	9%	\$ 462,500	71	\$ 325	11
Rancho Cucamonga	 ✓ 02 / % ✓ -47% 	6%	\$ 530,000	186	\$ 300	21
Redlands	↓ -35%	10%	\$ 435,000		\$ 260	18
Rialto	 ↓ -35% 	↑ 10%	\$ 375,000		\$ 257	13
Riverside	 ↓ -54% 	↑ 2/8	\$ 439,950		\$	16
San Bernardino	 → -38% 	10%	\$ 323,500		\$ 221	19
San Dimas	 ↓ -53% 	8%	\$ 639,950	1	\$ 351	35
San Jacinto	 ↓ -36% 	↓ -4%	\$ 291,250	76	\$ 163	22
Temecula	 ↓ -37% 	↑ 6%	\$ 505,000		\$ 236	18
Upland	 ↓ -18% 	6%	\$ 578,000		\$ 308	18
Wildomar	↓ -39%	6%	\$ 390,000		\$ 181	12
Winchester	↓ -47%	♠ 6%	\$ 465,250		\$ 181	16
Yucaipa	-22%		\$ 380,000		\$ 222	18
		1	1	1		

Rancho Cucamonga Office:

10574 Acacia St, Suite #D-7 Rancho Cucamonga, CA 91/30

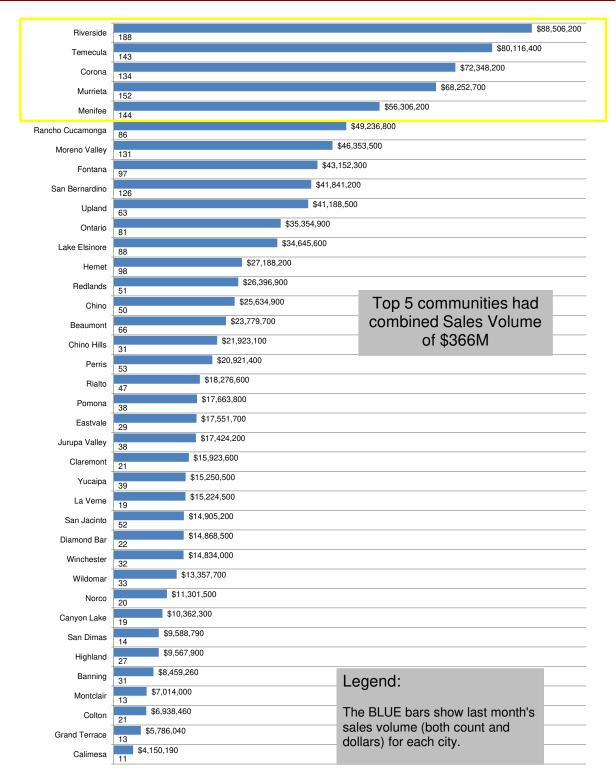
www.ivaor.com



May 2020 - Sales Volume per City

As a service and convenience to our members, IVAR is pleased to offer several "Quick Look" reports. This is one more way for IVAR

members to stay informed with minimal effort.



Riverside: 951.684.1221 | Rancho Cucamonga: 909.527.2133 | FAX: 951.684.0450

Rancho Cucamonga Office: 10574 Acacia St, Suite #D-7 Rancho Cucamonga, CA 91730



May 2020 - Top Communities with New Listings (year-over-year) As a service and convenience to our members, IVAR is pleased to offer several "Quick Look" reports. This is one more way for IVAR

members to stay informed with minimal effort.

www.ivaor.com

0% -80%	-60%	-40%	-20%	0%	20%	40%	60%	80%	100%		
San Dimas	41										
Upland	94										
Norco	36										
Yucaipa	66										
Perris	97										
Wildomar	49										
Canyon Lake	47										
Fontana	190										
Eastvale	77										
Highland	62										
Ontario	133					Legend:					
Redlands	_										
La Verne						The column					
Menifee						the left is the listings in e					
Jurupa Valley						month.	ภาสธเ				
Rancho Cucamonga	181					montin.		_			
Temecula						The bars s	nnual				
Banning	50					percent ch					
Moreno Valley	169					same mon					
Murrieta											
Winchester	-										
Chino	82										
Corona	234										
Lake Elsinore											
Hemet	-										
Montclair											
San Jacinto	60										
Riverside											
Pomona	_										
San Bernardino											
Beaumont	_										
Chino Hills	72										
Rialto	54										
Claremont	36										
Grand Terrace	8										
Diamond Bar	44										
Colton	21										
Calimesa	4										

Rancho Cucamonga Office:

10574 Acacia St, Suite #D-7 Rancho Cucamonga, CA 91730



Sell Price vs Original List Price

As a service and convenience to our members, IVAR is pleased to offer several "Quick Look" reports. This is one more way for IVAR members to stay informed with minimal effort.

www.ivaor.com



This report is brought to you by IVAR:

As a service to the more than 4 million residents of the Inland Empire, the **Inland Valleys Association of Realtors**® is proud to distribute this data report on the housing market in the 50 communities served by our Realtor Members.

The core purpose of IVAR is to help its members become more professional and profitable, while promoting and protecting real property rights.

