Housing Data Report January 2020

The Voice of Real Estate in the Inland EmpireSM



A report brought to you by the Inland Valleys Association of REALTORS® (IVAR) www.ivaor.com

RIVERSIDE OFFICE

3690 Elizabeth Street Riverside, California 92506 Office: 951-684-1221

RANCHO CUCAMONGA OFFICE

10574 Acacia Street, Suite #D-7 Rancho Cucamonga, California 91730 Office: 909-527-2133

Nar Inland Valleys Association of realtors

Jan 2020 - Monthly Report

Inland Valleys Regional Summary

Riverside Office: 3690 Elizabeth Street Riverside, CA 92506

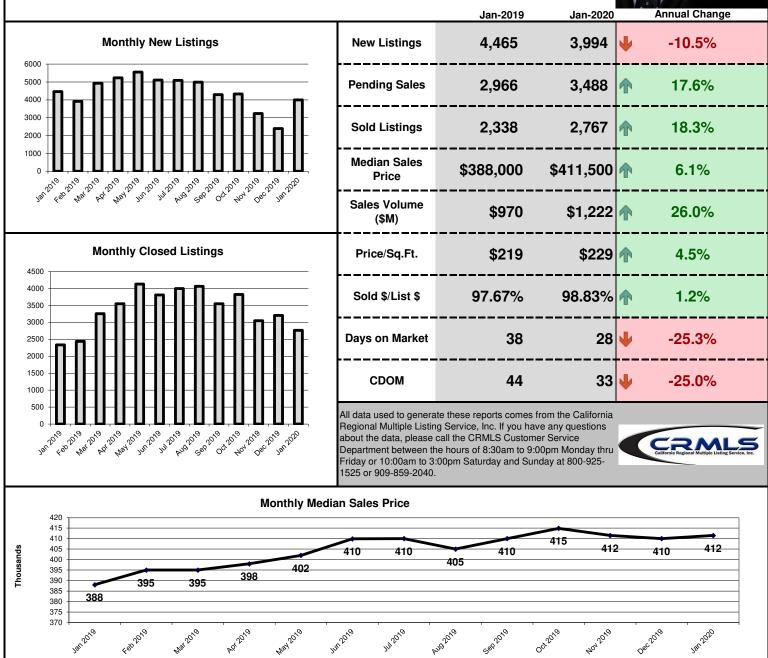
Rancho Cucamonga Office: 10574 Acacia St, Suite #D-7 Rancho Cucamonga, CA 91730

www.ivaor.com



Mark Dowling, Chief Executive Officer

- 2020 is starting off strong with one caveat. Although Pending Sales were up 17.6%, Sold Listings were up 18.3% and total Sales Volume was up 26%, January New Listings were down 10.5%.
- Median Sales Price was up 6.1% (\$411,500) in January 2020 vs. January 2019.
- Days on Market continues to decrease, which is still reflective of a competitive market with limited inventory.



IVAR Member Services: 951.684.1221 | Rancho Cucamonga: 909.527.2133 | Office FAX: 951.684.0450

Rancho Cucamonga Office: 10574 Acacia St, Suite #D-7 Rancho Cucamonga, CA 91730



www.ivaor.com

As a service and convenience to our members, IVAR is pleased to offer several "Quick Look" reports. This is one more way for IVAR members to stay informed with minimal effort.

	YOY Sales Transactions	YOY Median Sales Price %	hanges as well as curre Median Sales Price \$		Active Listings	Price per Sq.Ft.	Total Days on Market	
Alta Loma	10%	1 0%	\$	629,250	15	\$ 279	37	
Banning	1 21%	-10%	\$	250,000	54	\$ 178	61	
Beaumont	122%	1 3%	\$	345,000	106	\$ 176	29	
Bloomington	-24%	6%	\$	350,000	23	\$ 233	14	
Calimesa	100%	14%	\$	385,000	17	\$ 192	29	
Chino	10%	1 5%	\$	500,000	84	\$ 260	49	
Chino Hills	♠ 69%	1 9%	\$	692,250	91	\$ 321	64	
Claremont	♠ 200%	-6%	\$	694,000	25	\$ 364	29	
Colton	79%	1 7%	\$	309,500	56	\$ 232	28	
Corona	-7%	y -4%	\$	490,000	234	\$ 260	33	
Diamond Bar	♠ 55%	1 9%	\$	625,000	63	\$ 358	80	
Eastvale	♠ 3%	n 0%	\$	567,650	54	\$ 204	38	
Fontana	1 51%	12%	\$	435,000	202	\$ 232	33	
Hemet	12%	11%	\$	255,000	264	\$ 160	44	
Highland	<mark>-∋ 0%</mark>	1 8%	\$	374,000	61	\$ 214	34	
Jurupa Valley	♠ 50%	1 5%	\$	482,500	54	\$ 245	30	
La Verne	- 7%	1 35%	\$	680,000	18	\$ 361	28	
Lake Elsinore	1 2%	1 8%	\$	376,750	143	\$ 191	35	
Menifee	1 25%	- 1%	\$	370,000	243	\$ 189	37	
Montclair	-21 %	1 3%	\$	440,000	8	\$ 296	24	
Moreno Valley	12%	1 5%	\$	349,900	219	\$ 208	27	
Murrieta	1 31%	1 5%	\$	429,000	258	\$ 199	39	
Norco	189%	1 %	\$	583,500	34	\$ 286	62	
Ontario	19%	1 6%	\$	455,000	127	\$ 261	27	
Perris	-11%	1 3%	\$	333,500	112	\$ 199	20	
Pomona	128%	1 4%	\$	444,000	86	\$ 315	33	
Rancho Cucamonga	1 21%	♦ 0%	\$	515,000	178	\$ 284	29	
Redlands	-19%	1 6%	\$	404,500	82	\$ 264	28	
Rialto	♠ 55%	1%	\$	362,500	82	\$ 244	27	
Riverside	♠ 8%	1 5%	\$	420,000	419	\$ 252	23	
San Bernardino	- 5%	1 7%	\$	317,000	243	\$ 220	37	
San Dimas	♠ 50%	1 3%	\$	610,000	27	\$ 358	14	
San Jacinto	<mark>-∋ 0%</mark>	n 2%	\$	313,874	89	\$ 162	44	
Sun City	<mark>-∋ 0%</mark>	n 2%	\$	251,250	26	\$ 167	24	
Temecula	1 22%	1 5%	\$	471,250	190	\$ 228	43	
Upland	9 %	12%	\$	603,000	68	\$ 293	41	
Wildomar	♠ 82%	- 6%	\$	375,000	48	\$ 186	21	
Winchester	147%	1 5%	\$	415,000	81	\$ 181	40	
Yucaipa	18%	11%	\$	397,500	62	\$ 242	41	

Rancho Cucamonga Office:

10574 Acacia St, Suite #D-7 Rancho Cucamonga, CA 91/30

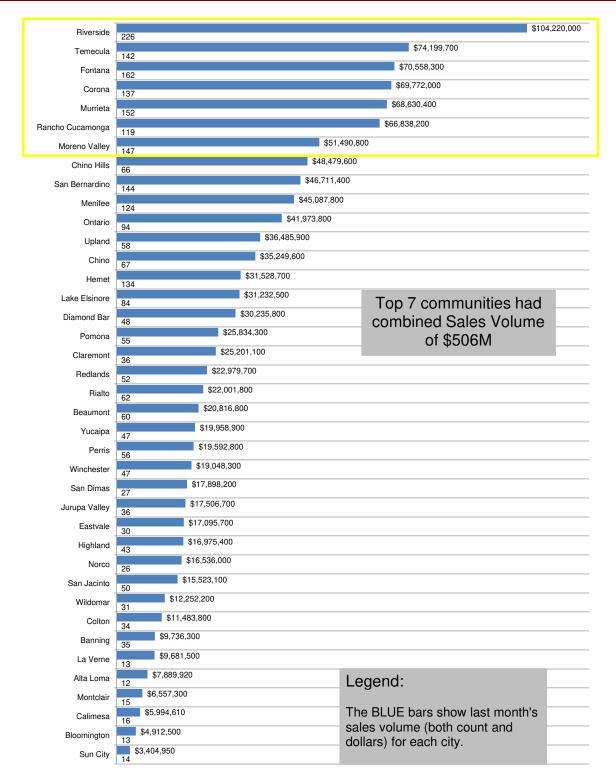
www.ivaor.com



Jan 2020 - Sales Volume per City

As a service and convenience to our members, IVAR is pleased to offer several "Quick Look" reports. This is one more way for IVAR

members to stay informed with minimal effort.



Riverside: 951.684.1221 | Rancho Cucamonga: 909.527.2133 | FAX: 951.684.0450

Rancho Cucamonga Office: 10574 Acacia St, Suite #D-7 Rancho Cucamonga, CA 91730



Jan 2020 - Top Communities with New Listings (year-over-year) As a service and convenience to our members, IVAR is pleased to offer several "Quick Look" reports. This is one more way for IVAR

members to stay informed with minimal effort.

www.ivaor.com

-80%	-60%	-40%	-20%	0%	20%	40%	60%	80%	100%	
Montclair	24									
Colton	57									
Jurupa Valley	62									
San Dimas	34									
Lake Elsinore	158									
Menifee	211									
Upland	77			I						
Redlands	77									
Moreno Valley	190									
Murrieta	224									
Banning	58					Legend:				
San Bernardino	238									
Beaumont	96					The column of numbers on				
Highland	55					the left is the				
Hemet	206					listings in e month.	each city to	orlast		
Eastvale	60									
Wildomar	51					The bars s	how the a	nnual		
Pomona	81					percent ch				
Ontario	146					same mon	th, 1 year	ago.		
Fontana	172									
Perris	101									
Riverside	334									
Claremont	29									
Yucaipa	52									
San Jacinto	71									
Temecula	173									
Rancho Cucamonga	163									
Norco	22									
Alta Loma	13									
Calimesa	15									
Chino	82									
Bloomington	13									
Diamond Bar	61									
Chino Hills	87									
Corona	204									
Rialto	72									
Sun City	19									
La Verne	27									
Winchester	35									

Rancho Cucamonga Office:

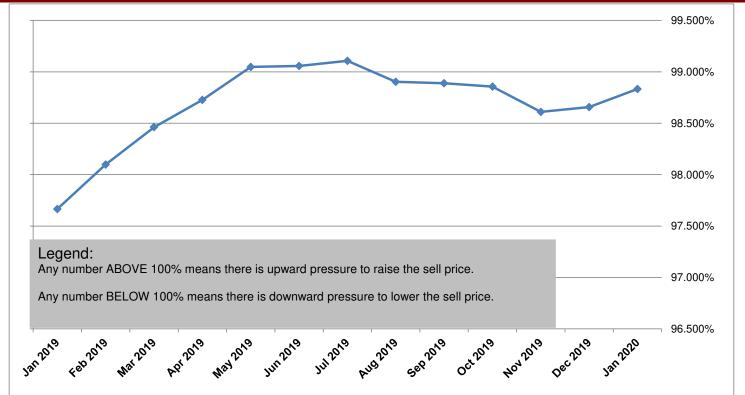
10574 Acacia St, Suite #D-7 Rancho Cucamonga, CA 91730



Sell Price vs Original List Price

As a service and convenience to our members, IVAR is pleased to offer several "Quick Look" reports. This is one more way for IVAR members to stay informed with minimal effort.

www.ivaor.com



This report is brought to you by IVAR:

As a service to the more than 4 million residents of the Inland Empire, the **Inland Valleys Association of Realtors**® is proud to distribute this data report on the housing market in the 50 communities served by our Realtor Members.

The core purpose of IVAR is to help its members become more professional and profitable, while promoting and protecting real property rights.

